

September 5, 2016

TERMIS-AP 2016

Session 29: Moving Regenerative Medicine to Bedside and Industry (2)

Scientific Challenges for the Safety, Efficacy and Quality of Cell-based Therapeutic Products

Yoji SATO, PhD

Head, Division of Cell-Based Therapeutic Products

National Institute of Health Sciences, Tokyo, JAPAN

DISCLAIMER:

The views and opinions expressed in this presentation are those of the presenter and do not necessarily represent official policy or position of the National Institute of Health Sciences or the Ministry of Health, Labour & Welfare

Points to Consider on Manufacturing Process & Quality of CTPs

- Characterization and understanding of specific profiles of cells at critical steps(starting, intermediate, final) and their eligibility (differences in autologous/ allogeneic)
- Eligibility of other raw materials and manufacture-related substances and their quality control (especially, eligibility of biological materials, no adverse impact of non-cellular/tissue component on desired cells)
- Verification of manufacturing process and constancy of manufacture
- Product consistency in terms of quality attributes such as identity, purity, homogeneity and potency
- Stability (storage conditions/expiration date, freezing & thawing processes, and shipping vessel & procedure)
- Quality control of final product through relevant combination of critical quality elements from products & process aspects

Points to Consider on Non-clinical Efficacy

- Examination of functional expressions, persistence of C/T action and their expected therapeutic efficacy through appropriately-designed tests using relevant animals and cells (POC)
- Examination of therapeutic effects using cell/tissue models or disease-model animals, where appropriate and possible
- Indication of far more promising effect or performance of the product than other medical treatments
- Evaluation of <u>Benefit vs. Risk</u>, considering about <u>Potential Risk of Product vs. Real</u> <u>Risk of Patient</u>

Points to Consider on Non-clinical Safety

- Presence of microorganism, especially Viruses
- Tumorigenicity (ESC/iPSC-derived products)
- Inappropriate differentiation, ectopic tissue formation, undesired phenotype (SSC/ ESC/iPSC-derived products)
- Immunogenicity, immune rejection or other unanticipated immune responses (allogeneic CTPs)
- Testing in relevant animal models or *in vitro* to a technically possible and scientifically reasonable extent, by taking into account the nature of the product and its target disease.
- Testing cells/tissue models of animal origin in relevant animal models, if such product models that can mimic those of human are available.
- No adverse impact of non-cellular/tissue components in starting materials or products
- Evaluation of risk vs. benefit, taking into consideration about potential risk concerns of product vs. real risk of patient

"Tumorigenicity"

The capacity of a <u>cell population inoculated into an animal model to</u> <u>produce a tumor</u> by proliferation at the site of inoculation and/or at a distant site by metastasis.

Reference

WHO Technical Report Series 978 Annex 3 "Recommendations for the evaluation of animal cell cultures as substrates for the manufacture of biological medicinal products and for the characterization of cell banks" (2013)

International Guidelines for Tumorigenicity Testing

 WHO Technical Report Series 978 Annex 3 "Recommendations for the evaluation of animal cell cultures as <u>substrates for the manufacture of</u> <u>biological medicinal products and for the characterization of cell</u> <u>banks</u>" (2013)



... is for QC of cell substrates like CHO cells and HEK293 cells

... and <u>excludes</u> viable animal cells when they are used directly for therapy by transplantation into patients or when they are developed into cell lines for the purpose of using them as therapeutic agents by transplantation



• There is no international guideline document for tumorigenicity testing of CTPs.

New product must be evaluated, based on new concepts

"New wine must be put into new bottles"

Purposes of Tumorigenicity(-Associated) Testing for CTPs

1) Quality control of cell substrates (i.g., ESCs, iPSCs)

Tumorigenicity is a critical quality attribute of homogeneous cell substrates. ••••WHO TRS 978 is applicable

2)Quality control of intermediate/finished products during manufacturing processes

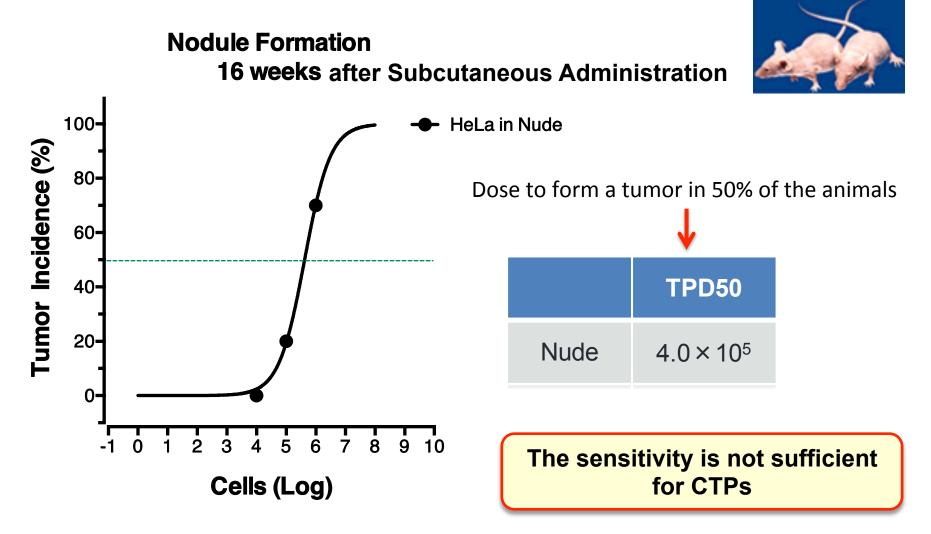
The amount of tumorigenic cellular impurities is one of critical quality attributes.

•••LOD is the Key

3)Non-clinical safety assessment of finished products

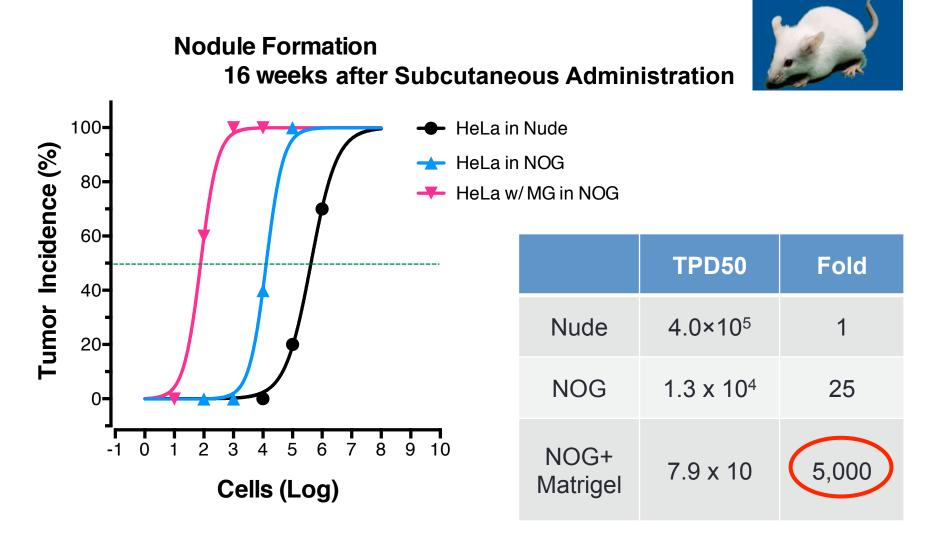
Tumorigenicity in the site of administration site is estimated, by in vivo tumorigenicity testing with immunodeficient animals

Sensitivity of Tumorigenicity Testing with Nude Mice (The Method in WHO TRS 978)



Kusakawa et al., Regen Therapy 2015;1:30-7.

In Vivo Tumorigenicity Tests for HeLa Cells with NOG Mice and Matrigel



Kusakawa et al., Regen Therapy 2015;1:30-7.

Detection of Tumorignic Cellular Impurities (HeLa) in Normal Cells (hMSCs) by NOG mice and Matrigel

Kusakawa et al., Regen Therapy 2015;1:30-7.

Strain	Group	Tumor incidence at indicated HeLa cell dose at week 16					TPD ₅₀
		0	1×10	1×10²	1×10 ³	1×10 ⁴	at week16
(1×10 ⁶)	0/6						
NOG	HeLa/hMSC	0 / 0	1/6	2/6	-	(6/6) ^a	1.8×10 ²
	(1×10 ⁷)	0/6					

a: Since not all animals inoculated with the highest dose (10²) have formed tumors, it was assumed that the tumor

incidence of animals at an even higher dose step (a dummy set of data) would have been 100%.

-: Not tested; ND: Not determined

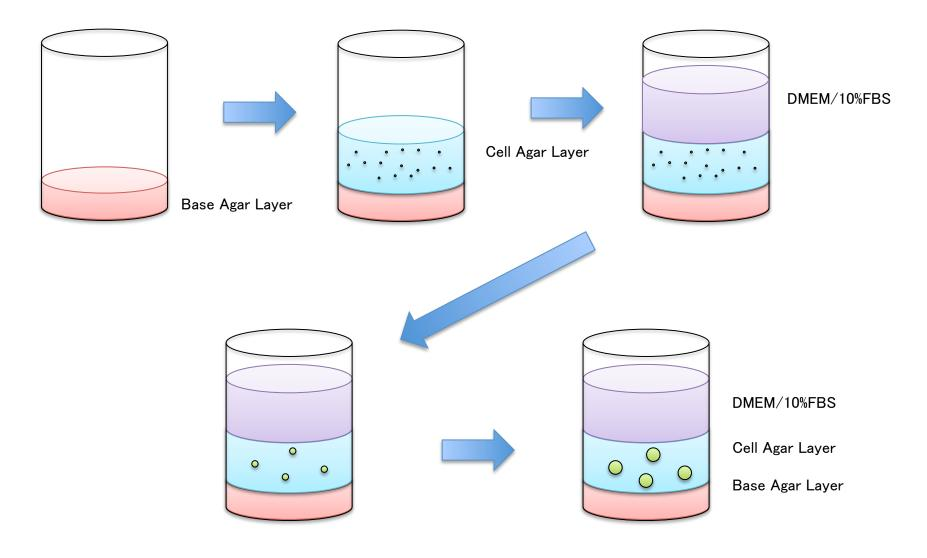


This method detects HeLa cells in hMSCs

at ratios of approx. 1/10⁴ and 1/10⁶, at probabilities of 50% and 17%, respectively.

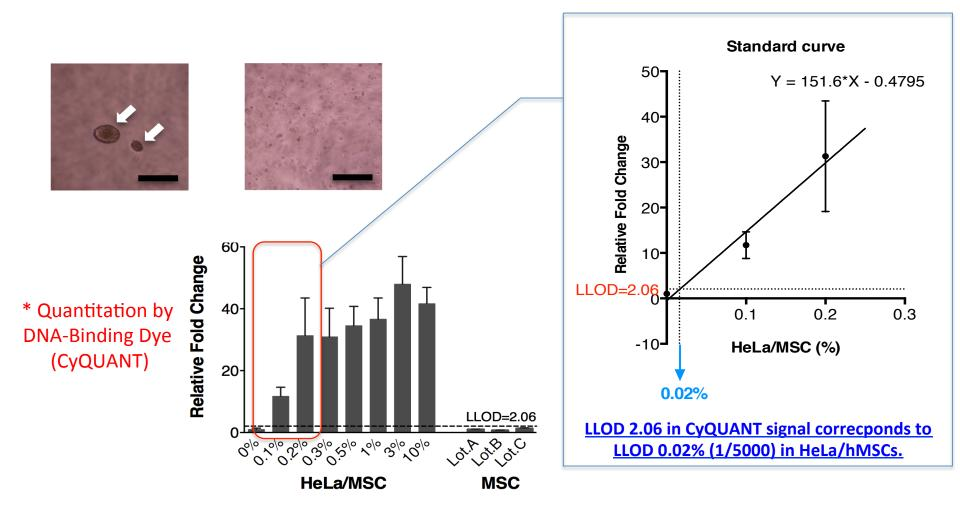
If the acceptable false negative rate is 1%, sponsors need to confirm no tumor formation in [log0.01/log(1-0.17)=] 25 mice inoculated with 10⁷ hMSCs, to show that the ratio of HeLa-like cellular impurities to hMSCs are less than 1/10⁶.

Soft Agar Colony Formation Assay



Detection of Tumorigenic Cellular Impurities (HeLa) in Normal Cells (hMSCs) by Soft Agar Colony Formation Assay



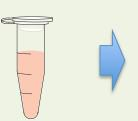


Kusakawa et al., Regen Therapy 2015;1:30-7.

"Digital" Soft Agar Colony Formation Assay

Highly Sensitive Method for Quantitation of Tumorigenic Cellular Impurities in CTPs By Digital Counting of Single Tumorigenic Cells

Cell Preparation








X A Sample Image

Colony Counting by **High-Content Imaging**






positive well



High-throughput imaging with the IN Cell Analyzer 2000

Cell preparation : HeLa 1 / MSC 10,000,000 \rightarrow 160wells (HeLa 0.0125 / MSC 62,500 / well)



When a cell suspension containing a single HeLa cell and 10⁷ hMSCs was aliquated into 160 wells and cultured in the soft agar media, one "positive" well was detected, indicating its ability to detect <u>as low as 0.00001% (1/10,000,000)</u> HeLa cells in hMSCs.

Kusakawa et al., Sci Rep. 2015; 5: 17892.

Conclusions

- The development of CTPs is uncertain, because they include advanced and emerging technologies with limited clinical experiences. One of the biggest problems is that evaluation tools and approaches to ensure their safety, efficacy and quality are often lacking.
- For example, tumorigenicity is one of the major concerns for developing CTPs, particularly human ES/iPS cell-based products. However, no detailed guideline has been issued for tumorigenicity testing for CTPs.
- We need to establish new concepts and testing methods for new Q/E/S issues of advanced products.
- By understanding the abilities and limitations of each testing method, we should select appropriate methods that meet the criteria for decisionmaking during development of CTPs.



Defining Workstreams Sub-Group 1 Sub-group 2 Not now Point of Near-term/ Latent or administra-Tumourdelaved Acute tion safety igenicity Safety effects effects **Biological Context** for Patient Safety Types of effects, Types of effects, ability to detect, Different routes. ability to detect, Prediction role of role of fate and different cell distribution and , assays, types, other distribution in fate in chronic acute safety consensus safety Tools. Tools, Tools. Tools. tests, and tests, and tests, and tests and confidence confidence confidence confidence

HESI (Health and Environmental Sciences Institute),

a non-profit 501c charitable organization, provides the framework for scientists from the public and private sectors to meaningfully collaborate in developing science for a safer, more sustainable world.